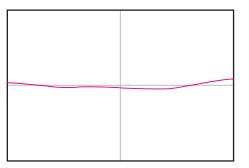
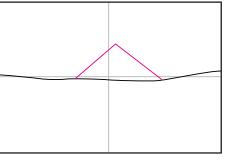
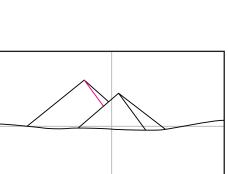
## Pyramids Tutorial

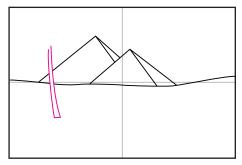





1. Draw a horizontal ground line, with slight 2. Start the smaller pyramid. curves and dips to it.




5. Add a line inside to show the two sides.




6. Draw the trunk of a palm tree.




7. Draw palm leaves with zig zags points on just one side.




8. Continue drawing leaves until palm tree is full.



9. Add large palm leaves in one corner.



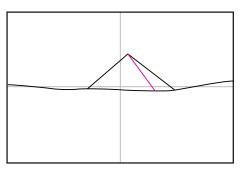
10. Add a circle sun centered in sky.



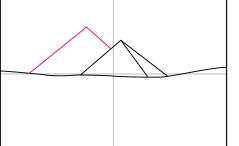
11. Draw a small lagoon of water.



12. Trace with a black marker. Color with markers. Add another layer of marker to areas you wish to shadow.



3. Add a line inside to show the two sides.



4. Start the back pyramid.